M.L. 2025 Environment and Natural Resources Trust Fund (ENRTF) Appropriations by Subdivision

Process for M.L. 2025

For FY 2026 (July 1, 2025 - June 30, 2026), approximately \$103 million was available for funding from the Environment and Natural Resources Trust Fund (ENRTF).

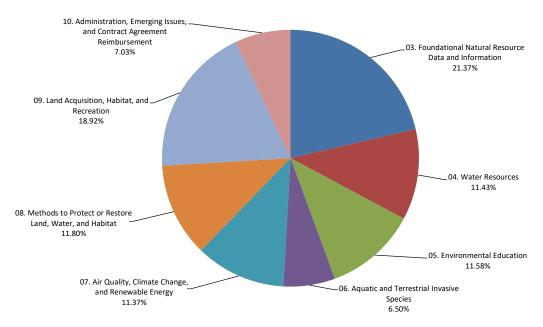
The Legislative-Citizen Commission on Minnesota Resources (LCCMR) selected 124 projects totaling \$103,326,000 to recommend to the 2025 Minnesota Legislature for funding from the ENRTF. The recommendations were the result of the LCCMR's 2025 Request for Proposal (RFP) in which 214 proposals requesting a total of approximately \$183 million were received and considered through a competitive, multi-stage evaluation. The recommendations ranged from funding the full proposal and dollar amount requested to partial funding for specific proposal elements.

On June 9, 2025, the legislature approved the 124 projects for funding from the ENRTF, as recommended by the LCCMR. On June 14, 2025, the 124 appropriations were signed into law by the Governor as M.L. 2025, 1st Special Session, Chapter 1, Article 2, with \$103,326,000 from the ENRTF.

January 3, 2024	RFP Issued
March 27, 2024	RFP Proposal Deadline (214 proposals received totaling ~\$183 million)
June 10, 2024	Selection of Proposals for Further Consideration and Presentations
June 20-21 & 26-28, 2024	Proposal Presentations
July 31, 2024	Allocation and Recommendations
August - November 2024	Recommended Projects Undergo Work Plan Development; Research Projects Undergo Peer Review
December 11, 2024	Appropriation Language Review and Adoption
June 14, 2025	Appropriations Signed into Law by Governor

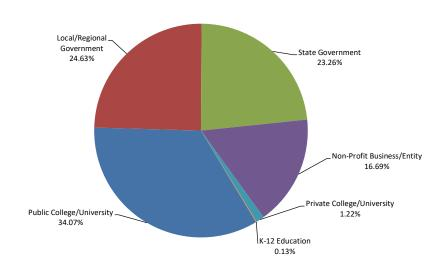
Summary of Appropriations by Subdivision							
Subdivision	\$ Appropriated	\$ Percent	# Appropriated	# Percent			
03. Foundational Natural Resource Data and Information	\$22,084,000	21.37%	36	29.03%			
04. Water Resources	\$11,812,000	11.43%	23	18.55%			
05. Environmental Education	\$11,965,000	11.58%	19	15.32%			
06. Aquatic and Terrestrial Invasive Species	\$6,713,000	6.50%	2	1.61%			
07. Air Quality, Climate Change, and Renewable Energy	\$11,744,000	11.37%	7	5.65%			
08. Methods to Protect or Restore Land, Water, and Habitat	\$12,188,000	11.80%	19	15.32%			
09. Land Acquisition, Habitat, and Recreation	\$19,553,000	18.92%	14	11.29%			
10. Administration, Emerging Issues, and Contract Agreement Reimbursement	\$7,267,000	7.03%	4	3.23%			
Total	\$103,326,000	100.00%	124	100.00%			

% of Total \$ Appropriated by Subdivision



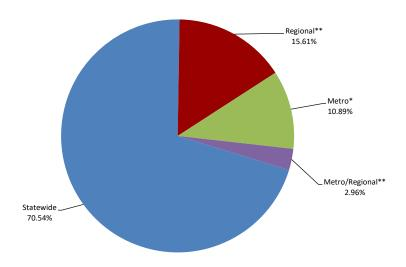
Summary of Appropriations by Proposer Affiliation						
Affiliation Type	\$ Appropriated	\$ Percent	# Appropriated	# Percent		
Public College/University	\$35,208,000	34.07%	58	46.77%		
Local/Regional Government	\$25,448,000	24.63%	19	15.32%		
State Government	\$24,034,000	23.26%	21	16.94%		
Non-Profit Business/Entity	\$17,247,000	16.69%	23	18.55%		
Private College/University	\$1,259,000	1.22%	2	1.61%		
K-12 Education	\$130,000	0.13%	1	0.81%		
Total	\$103,326,000	100.00%	124	100.00%		

% of Total \$ Appropriated by Proposer Affiliation



Summary of Appropriations by Area of Impact						
Areas of Impact	\$ Appropriated	\$ Percent	# Appropriated	# Percent		
Statewide	\$72,887,000	70.54%	88	70.97%		
Regional**	\$16,133,000	15.61%	16	12.10%		
Metro*	\$11,250,000	10.89%	15	12.90%		
Metro/Regional**	\$3,056,000	2.96%	5	4.03%		
Total	\$103,326,000	100.00%	124	100.00%		

% of Total $\$ Appropriated by Area of Impact



^{* &}quot;Metro" region includes the 11 counties of Anoka, Carver, Chisago, Dakota, Hennepin, Isanti, Ramsey, Scott, Sherburne, Washington, and Wright.

^{** &}quot;Regional" means area of impact is less than "Statewide" but includes one or more regions of the state ("Northwest", Northeast", "Central", "Southwest", or "Southeast") other than the 11-county "Metro" region.