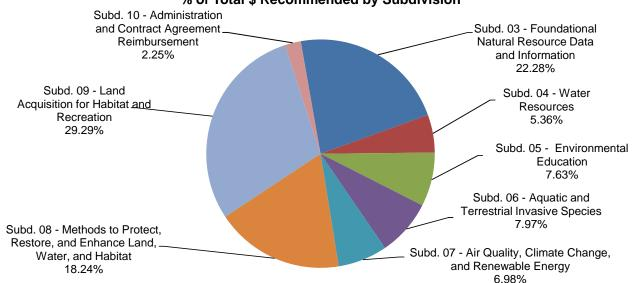
LCCMR M.L. 2017 ENVIRONMENT AND NATURAL RESOURCES TRUST FUND **RECOMMENDATIONS BY SUBDIVISION**

LCCMR Process for M.L. 2017 Recommendations

For the FY 2018 and FY 2019 biennium (July 1, 2017 - June 30, 2019), approximately \$50.8 million is available each year (total = \$101,656,000) for funding from the Environment and Natural Resources Trust Fund. Additionally, approximately \$8.4 million in ENRTF funds remain available from FY 2017 for appropriation during the 2017 legislative session if done so before the end of FY 2017. As of July 12-13, 2016, the Legislative-Citizen Commission on Minnesota Resources (LCCMR) has selected 70 appropriations totaling \$59.2 million to recommend to the 2017 Minnesota Legislature for funding from the Environment and Natural Resources Trust Fund (ENRTF). The recommendations are the result of the LCCMR's 2017 Request for Proposal (RFP) process, in which 195 proposals requesting a total of approximately \$159.6 million were received and considered through a competitive, multi-stage evaluation. The recommendations range from full funding for the full proposal and dollar amount requested to partial funding for specific proposal elements and partial dollar amounts requested.

December 2 & 10, 2015	2017 Funding Priorities Determined and RFP Adopted	
December 16, 2015	2017 RFP Issued	
March 21, 2016	2017 RFP Proposal Deadline (Received 195 Proposals totaling approx. \$159.6 million)	
June 7-8, 2016	2017 Selection of Proposals for Presentations	
June 21, 22, 23, 27, 28, & 29, 2016	2017 Proposal Presentations	
July 12-13, 2016	2017 Allocations Recommendations	
July 2016 - November 2016	Research Projects Recommended Undergo Peer Review	
November 15, 2016 &		
December 6 and 13, 2016	2017 Appropriation Language Review & Adoption	

Summary of Recommendations by Subdivision				
Subdivision	\$ Recommended	# Appropriations		
Subd. 03 - Foundational Natural Resource Data and Information	\$13,201,000	15		
Subd. 04 - Water Resources	\$3,175,000	9		
Subd. 05 - Environmental Education	\$4,521,000	10		
Subd. 06 - Aquatic and Terrestrial Invasive Species	\$4,721,000	6		
Subd. 07 - Air Quality, Climate Change, and Renewable Energy	\$4,138,000	7		
Subd. 08 - Methods to Protect, Restore, and Enhance Land, Water, and Habitat	\$10,808,000	12		
Subd. 09 - Land Acquisition for Habitat and Recreation	\$17,357,000	9		
Subd. 10 - Administration and Contract Agreement Reimbursement	\$1,335,000	2		
TOTAL	\$59,256,000	70		



% of Total \$ Recommended by Subdivision

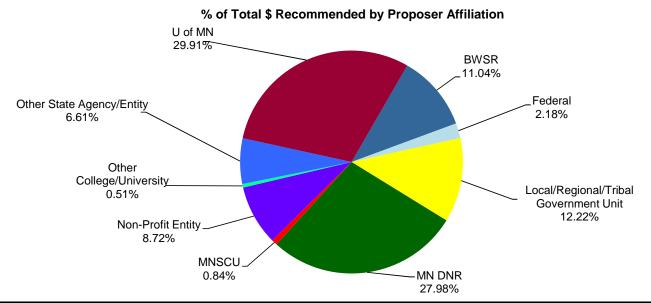
Page 1 of 2 J:\SHARE\WORKFILE\MEETMIN\2016 Mtgs\2016-11-15-mtg\attachments\item10-11-2017_recommendations_summary

Agenda Items: 10-11

LCCMR M.L. 2017 ENVIRONMENT AND NATURAL RESOURCES TRUST FUND RECOMMENDATIONS BY AFFILIATION AND AREA OF IMPACT

Summary of Recommendations by Proposer Affiliation*			
Affiliation Type by Proposer Affiliation	\$ Recommended	# Appropriations	
Minnesota Board of Water and Soil Resources (BWSR)	\$6,540,000	2	
Federal	\$1,293,000	2	
Local/Regional/Tribal Government Unit	\$7,244,000	7	
Minnesota Department of Natural Resources (MN DNR)	\$16,577,000	10	
Minnesota State Colleges and Universities (MNSCU)	\$500,000	1	
Non-Profit Entity	\$5,165,000	12	
Other College/University	\$300,000	1	
Other State Agency/Entity	\$3,916,000	6	
University of Minnesota (U of MN)	\$17,721,000	29	
TOTAL	\$59,256,000	70	

*Dollar amounts based on project manager affiliation listed in the proposal; some proposals have multiple partners with mulitple affiliations and dollars requested distributed between them.

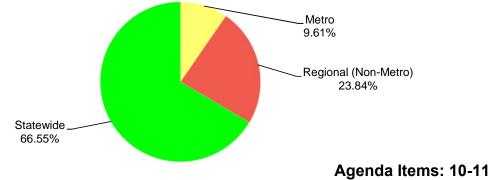


Summary of Recommendations by Area of Impact			
Area of Impact	\$ Recommended	# Appropriations	
Metro*	\$5,692,000	10	
Regional	\$14,128,000	18	
Statewide	\$39,436,000	42	
TOTAL	\$59,256,000	70	

* "Metro" region includes the 11 counties of Anoka, Carver, Chisago, Dakota, Hennepin, Isanti, Ramsey, Scott, Sherburne, Washington, and Wright.

** "Regional" means area of impact is less than "Statewide" but includes one or more regions of the state ("Northwest", Northeast", "Central", "Southwest", or "Southeast") other than the 11-county "Metro" region.

% of Total \$ Recommendations by Area of Impact



J:\SHARE\WORKFILE\MEETMIN\2016 Mtgs\2016-11-15-mtg\attachments\item10-11-2017_recommendations_summary

Page 2 of 2