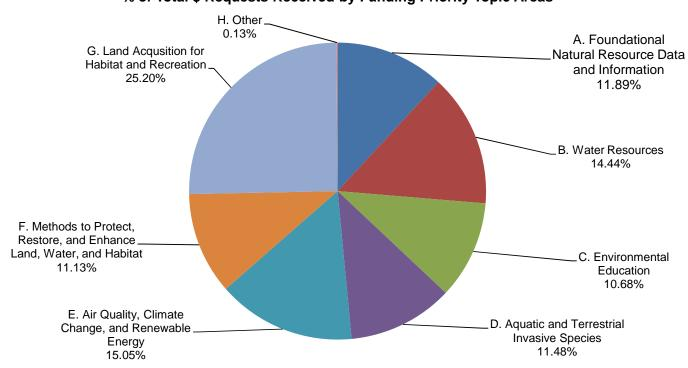
## 2014 ENVIRONMENT AND NATURAL RESOURCES TRUST FUND ALL PROPOSALS RECEIVED BY FUNDING PRIORITY TOPIC AREA

## LCCMR Process for 2014 Recommendations

In response to the 2014 Request for Proposal (RFP), due June 7, 2013, 192 proposals requesting a total of approximately \$111 million were received. This RFP process is for funding available beginning July 1, 2014. For that period, approximately \$29 million from the Environment and Natural Resources Trust Fund is expected to be available to recommend for project funding.

February 18 & 25, 2013 2014 Funding Priorities Determined and RFP A		
March 3, 2013	2014 RFP Issued	
	2014 RFP Proposal Deadline	
June 7, 2013	(Received 192 Proposals totaling \$111,455,013)	
September 18-19, 2013	2014 Selection of Proposals for Presentations	
	2014 Proposal Presentations	
October 1, 2, 3, 15, 16, & 17, 2013	(4-6 Days depending on number of presentations)	
October 22-23, 2013	2014 Allocations Recommendations (2 days)	
November 2013 - January 2014	Research Projects Recommended Undergo Peer Review	
December 3, 2014 & January 7, 2014	2014 Appropriation Language Review & Adoption	

Summary of Proposals Received by Funding Priority Topic Area			
Funding Priority Topic Area	\$ Requested	# Proposals	
A. Foundational Natural Resource Data and Information	\$13,246,433	29	
B. Water Resources	\$16,093,519	36	
C. Environmental Education	\$11,906,429	31	
D. Aquatic and Terrestrial Invasive Species	\$12,797,634	14	
E. Air Quality, Climate Change, and Renewable Energy	\$16,771,904	35	
F. Methods to Protect, Restore, and Enhance Land, Water, and Habitat	\$12,406,378	31	
G. Land Acqusition for Habitat and Recreation	\$28,088,716	14	
H. Other	\$144,000	2	
TOTAL	\$111,455,013	192	

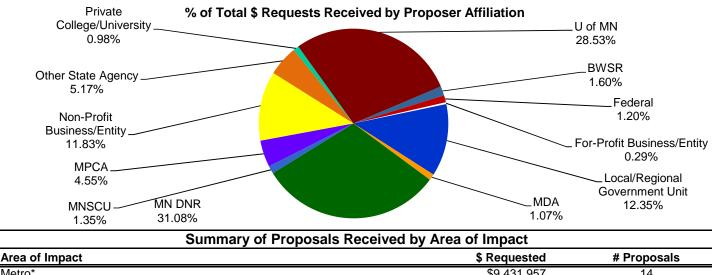


## % of Total \$ Requests Received by Funding Priority Topic Areas

## 2014 ENVIRONMENT AND NATURAL RESOURCES TRUST FUND ALL PROPOSALS RECEIVED BY AFFILIATION AND AREA OF IMPACT

Summary of Proposals Received by Proposer Affiliation*			
Affiliation Type	\$ Requested	# Proposals	
BWSR	\$1,787,010	5	
Federal	\$1,335,091	4	
For-Profit Business/Entity	\$324,560	2	
Local/Regional Government Unit	\$13,763,765	16	
MDA	\$1,194,124	3	
MN DNR	\$34,644,323	24	
MNSCU	\$1,502,831	4	
MPCA	\$5,066,869	4	
Non-Profit Business/Entity	\$13,184,555	42	
Other State Agency	\$5,764,639	7	
Private College/University	\$1,089,583	4	
U of MN	\$31,797,663	77	
TOTAL	\$111,455,013	192	

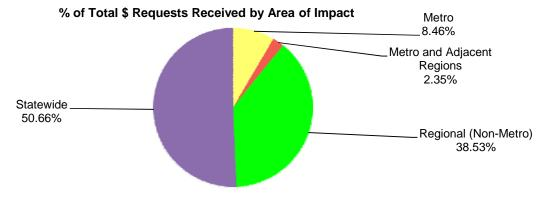
\*Dollar amounts based on project manager affiliation listed in the proposal; some proposals have multiple partners with mulitple affiliations and dollars requested distributed between them.



	ψ Requested	#110003013
Metro*	\$9,431,957	14
Metro and Adjacent Regions	\$2,622,122	6
Regional (Non-Metro)**	\$42,939,958	67
Statewide	\$56,460,976	105
TOTAL	\$111,455,013	192

\* "Metro" region includes the 11 counties of Anoka, Carver, Chisago, Dakota, Hennepin, Isanti, Ramsey, Scott, Sherburne, Washington, and Wright.

\*\* "Regional" means area of impact is less than "Statewide" but includes one or more regions of the state ("Northwest", Northeast", "Central", "Southwest", or "Southeast") other than the 11-county "Metro" region.



Page 2 of 2

Agendat Items: 07-08